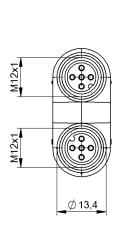
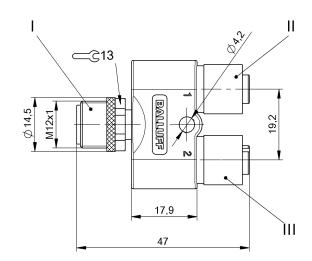
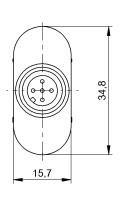
BCC M415-M415-M415-U0003-000

Order Code: BCC089P













| | | | | | es |
|--|--|--|--|--|----|
| | | | | | |
| | | | | | |
| | | | | | |

| Approval/Conformity | CE |
|---------------------|-------|
| | cURus |
| | WEEE |

Electrical connection

| Connection 1 | M12x1-Male, 5-pin, A-coded |
|----------------|------------------------------|
| Connection 2 | M12x1-Female, 4-pin, A-coded |
| Connection 3 | M12x1-Female, 4-pin, A-coded |
| Number of pins | 5/4/4 |
| | |

Electrical data

| Operating voltage Ub | 125 VDC / 125 VAC |
|-----------------------|-------------------|
| Rated current (40 °C) | 4.0 A |

Environmental conditions

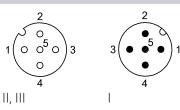
| Ambient temperature | -2580 °C | | |
|---------------------|----------|--|--|
| IP rating | IP67 | | |
| | | | |

| Material | |
|---------------------------|---|
| Material contacts | Copper alloy, gold plated/Copper alloy, gold plated/Copper alloy, gold plated |
| Material cover nut | Brass |
| | nickel-plated |
| Material grip | PA 6.6 |
| | GF |
| Mechanical data | |
| Tightening torque pigtail | 0.6 Nm/-/- |

Remarks

Enclosure rating per IEC 60529, only in screwed state with the associated mating piece.

Connector Drawings



BCC M415-M415-M415-U0003-000 Order Code: BCC089P **BALLUFF**